Timberdoodle's Curriculum Handbook

E SAMPLE

TE

hoor

2015-2016 edition

# MPLE Welcome to First Grade

annon/sidean

#### We're So Glad You're Here!



Congratulations on choosing to homeschool your child this year! Whether this is your first year as a teacher or your tenth, we're confident you'll find that there is very little that compares to watching your child's learning take off. In fact, teaching can be quite addictive, so be forewarned!

#### On Your Mark, Get Set, Go!

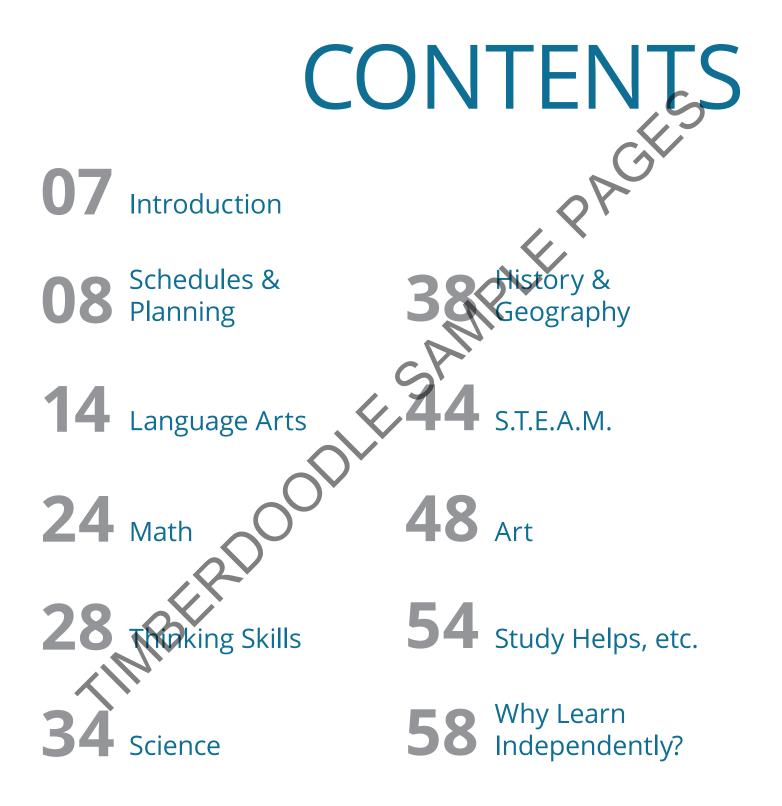
Preparing for your first "school day" is very easy. Peruse this guide, look over the typical schedule, browse the introductions in your books, and you will be ready to go.

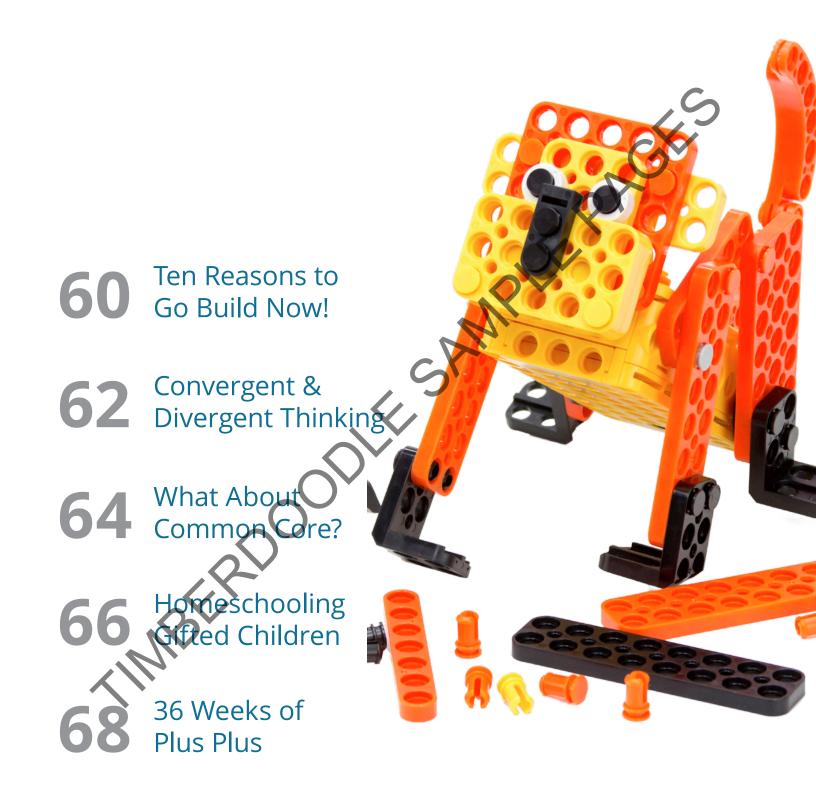
#### We're Here to Help You



We would love to assist you if questions come up, so please don't hesitate to contact us with any questions, comments, or concerns. Whether you contact us by phone, email, or live online chat, you will get a real person who is eager to serve you and your family. Have an absolutely amazing year with your child!

**THIS YEAR** YOU AND YOUR **CHILD WILL LEARN MORE** THAN YOU HOPED WHILE **HAVING A BLAST. READY? YOU ARE GOING TO LOVE THIS!** 







# **Meet Your Handbook**

#### THREE QUICK TIPS TO GET YOU STARTED

#### **All the Details Included**

This Timberdoodle Curriculum Kit is available in three different standard levels: Basic, Complete, or Elite. This allows you to choose the assortment best suited to your child's interest level, your family's schedule, and your budget. In this guide, you'll find an overview and any tips for each of the items included in the Elite Curriculum Kit. If you purchased a Basic, Complete, or if you customized your kit, you chose not to receive every item, so you'll only need to familiarize yourself with the ones which were included in your kit.

#### **Simple Is Better**

We really believe that, so your guide is as simple as we could make it. First up are the annual planner and sample weekly checklists, the absolute backbones of Timberdoodle's Curriculum Kits. More on those in a moment. Next up are short bios of each item in your kit, ideal for refreshing your memory on why each is included or to show Dad exactly what your first-grader will be covering this year. We've also thrown in our tips or tricks to make this year more awesome for all of you. Finally, we'll conclude with favorite articles and tidbits amassed in our 30 years of homeschool experience.

#### Why Week by Week Works

We know you. OK, maybe not you personally, but we have yet to meet a homeschooler who didn't have other irons in the fire. From homesteading or running a business to swimming lessons or doctor's appointments, your weeks are not dull. A daily schedule could overwhelm you both, but having a weekly checklist is the perfect blend of enough structure to finish in a timely fashion and enough freedom that your adventures won't make for stressful catch-up days. Relax; this is so doable!

# **Planning Your Year**

#### HOW TO USE TIMBERDOODLE'S PLANNERS

#### If You Want to Finish It This Year

A standard school year is 36 weeks long, so that's what our samples here will show. But your family does not have to use that schedule! Perhaps you'd like to expedite this year so all school is done before baby arrives? Or perhaps your family prefers to school year-round and keep that brain sharp?

#### **Use the Customizer**

On the next pages you'll find sample weekly checklists for Basic, Complete, and Elite kits. Before you photocopy 36 of them, take a moment to check out the custom schedule builder that came free with your kit. At www. TimberdoodleSchedules.com, you'll not only easily adjust the weeks, but also tweak the checklist to include exactly what you want listed.

#### **Designed for Maximum Flexibility**

No two families are identical, so don't expect your pace or daily school time to be identical. Off to the dentist's this week? You won't fall behind by taking a day off. Or perhaps you'd like to save science for Saturdays so Dad can be involved? Again, perfect! You even have a little slush room in most subjects, so don't hesitate to trim the lessons short on a long week.

#### Normal

We asked parents who used this kit last year how long their student spent on "school." Over 80% of them estimated that they spent 1-4 hours a day on their kit. That is not only a wide variation, but it also means nearly 20% were outside that window. Make sure you allow yourself and your child some time to find your own rhythm!

#### **Meeting State Requirements**

Check https://www.hslda.org/laws to see your specific requirements. For many states it is sufficient to simply hang on to your completed and dated weekly checklists along with a sampling of your child's best work this year.

## WEEKLY CHECKLIST (COMPLETE)

		19
Language Arts	Language Smarts B	9-10 pages
	Daily 6-Trait Writing	1 week's work
	Spelling You See B	1 week's work
	Handwriting A	1 week's worth
	Phonics Pathways	6-7 a week
	Tick Tock Readers	1/week when ready
	Pathway Readers First Grade	2 chapters
Math	Mathematical Reasoning	8-9 pages a week
	Cuisenaire Rods	1 time
	Wrap-ups Addition Subtraction	2 times
Thinking Skills	MiniLuk	2-3 new challenges
	What's New What's Missing	2-3 pages
	Smart Cookies	2 challenges
S.T.E.A.M.	Plus Plus	1-2 models
History & Geography	The Story of the World 1	1-2 chapters
	Daily Geography	1 week's worth
	ScrunchMap	unlimited
Science	ExploringAstronomy	1 module or its experiments
Art	Aquarellum Owls	as desired
	Big Sketchy Doodle Book: Jungle	2-3 pages

 $\langle \rangle$ 



Basic math is a critical skill for your child to master, whether he grows up to be a carpenter, doctor, accountant, or farmer. But all too often math programs rely on memorization instead of comprehension, leaving the student at a disadvantage.


That's not going to happen to your child! Real-world math skills and step-by-step concept introduction combine with hands-on tools for an unbeatable math program.

TRA

**Mathematics** 

### **MATHEMATICAL REASONING**

Image: Address of the second secon




What if math was taught like thinking skills with number skills used as tools to solve problems and improve logic skills? Mathematical Reasoning does just that! These highly motivational activities will take your child beyond mere drill work by using step-by-step problem solving until your child is able to reason his way through any mathematical problem. Concepts spiral gradually so that children do not forget as they go!

#### Scheduling

Plan on 8 to 9 pages a week to complete this in a school year.

COMPLETE

**BASIC** 



## **CUISENAIRE RODS**

For over 50 years, Cuisenaire Rods have been used to teach a wide variety of mathematical topics such as the basic four operations, fractions, area, solving simple equations, and more.

#### Scheduling

Use it to explain tricky concepts or just for variety. Some families have their students take a day (e.g. every Friday) to do all their math with rods rather than working the answers out on paper. This will help your student truly master the concepts by working them out in an entirely different way. This is especially important for hands-on learners!



ELITE

Even though math should never be just drill, it is a rare child who would not benefit from some drill work. Wrap-Ups are convenient, portable, self-contained, and best of all, self-correcting!

COMPLETE

#### Scheduling

Start using these Wrap-Ups after your child has learned the concepts of additon and subtraction. We suggest having him complete this set twice a week until he has mastered both.

BASIC

COMPLETE ELITE